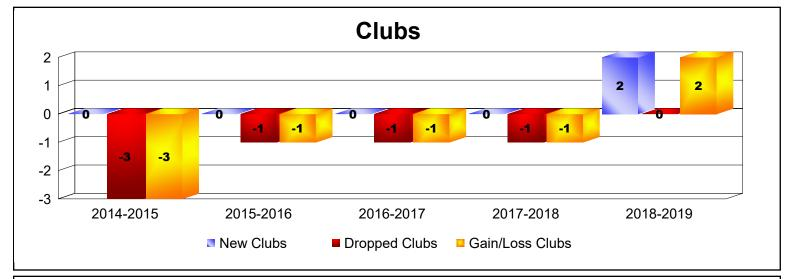
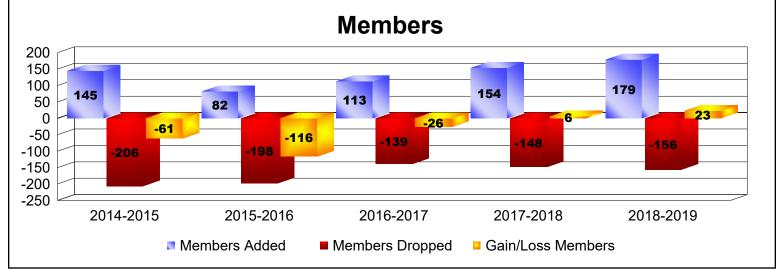
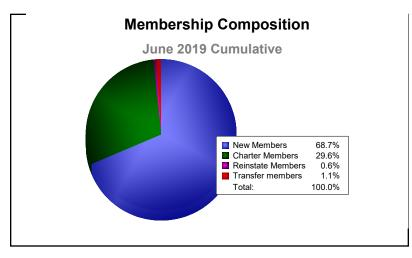
District LD 2

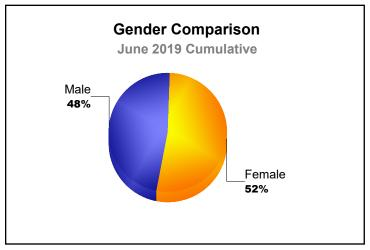
As of June 2019 Cumulative

Year	New Clubs	Dropped Clubs	Gain/ Loss Clubs	New Members	Charter Members	Reinstate Members	Transfer Members	Total Member Added	Total Members Dropped	Gain/ Loss Members
2014-2015	0	-3	-3	138	2	3	2	145	-206	-61
2015-2016	0	-1	-1	78	0	2	2	82	-198	-116
2016-2017	0	-1	-1	110	0	3	0	113	-139	-26
2017-2018	0	-1	-1	152	0	1	1	154	-148	6
2018-2019	2	0	2	123	53	1	2	179	-156	23
Average	0	-1	-1	120	11	2	1	135	-169	-35









MBR0065 Page 1 of 1 10/23/2019 1:29:17PM